

COMPONENTS_{TM}

Features

- · Brass construction
- · Durable KOHLER finishes resist corrosion and tarnishing
- · Industrial handle

SHOWER OR BATH WITH DIVERTER THIN TRIM

- INDUSTRIAL HANDLE

21397T-9

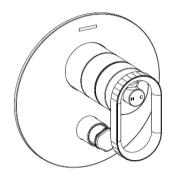
Codes/Applicable Standards

Specified model meets or exceeds the following

· AS NZS 3718-2005

Installation Notes

Install this product according to the installation guide.



Specified Models

SKU	Description	Color/Finish
21397T-9	Components Shower or Bath with Diverter Thin Trim - Industrial Handle	CP: Polished Chrome, BN: Brushed Nickel, BL: Matte Black*

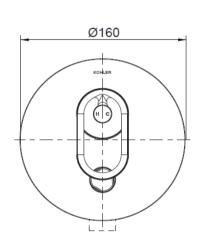
Note: For a full range of color finishes in your market please contact your local Kohler representative.

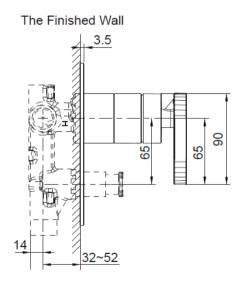
Required Accessories

78980T-DR	Shower & Bath 40mm valve with diverter	CP: Polished Chrome, BN: Brushed Nickel, BL: Matte Black*
-----------	--	---

Product Diagram

Dimensions are approximate unit: mm





21397T-9

^{*}BL launch date to be announced, CP & BN available now