Valencia™ Elite Alcove Pivot Shower - 750x900mm, 900x750mm

The Valencia Elite Alcove Pivot Shower combines exceptional performance with ease of installation. Beautifully engineered, this shower is available in a range of finishes, sizes and wall options. The enclosure features a fully reversible door boasting 6mm toughened safety glass with Englefield CleanLess® glass treatment. The Quick-Fit tray features an ultra high 40mm upstand for maximum watertightness, ensuring long lasting performance.



Note: Tapware and accessories illustrated in photography are not included

Shower Options Frame: White, Polished Silver, Satin Silver.

Size: 900x750mm, 750x900mm.

Wall: Corner Contour Plus, Flat or Tile Option.

Tray: Centre waste.

Height: 2020mm (1930mm without tray).

Material/Finish Frame - powder coated aluminium (white)

- anodised aluminium (polished silver, satin silver)

Wall - Duracryl acrylic

Tray - fibreglass reinforced acrylic

Glass door - 6mm toughened safety glass

(AS/NZS 2208 compliant) with Englefield CleanLess®

glass treatment.

Included Valencia Elite Door. Flat or moulded wall Components

(NOTE: Tile option does not include acrylic wall or tiles).

Acrylic wall finishing strips. Quick-Fit Tray.

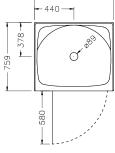
Chrome Easy Clean Trap (NZ) or Hi-Flow Waste (Aus).

Adhesive and Sealant pack (NZ).

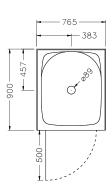
Optional Accessories Hi-Flow Waste Outlet.




900 x 750



750 x 900



Front View (Generic)



900 x 750mm	White Centre Waste	Polished Silver Centre Waste	Satin Silver Centre Waste
Corner Contour Plus Wall	706760A-0	706760A-SHP	706760A-SS
Flat Wall	706761A-0	706761A-SHP	706761A-SS
Tile Wall	706821A-0	706821A-SHP	706821A-SS

750 x 900mm	White Centre Waste	Polished Silver Centre Waste	Satin Silver Centre Waste
Corner Contour Plus Wall	706762A-0	706762A-SHP	706762A-SS
Flat Wall	706763A-0	706763A-SHP	706763A-SS
Tile Wall	706822A-0	706822A-SHP	706822A-SS



133 Diana Drive, Glenfield, Auckland, NZ PO Box 100-146 NSMC, Auckland, 0745 Ph: 0800 100 382 Fax: 0800 66 44 88 www.englefield.co.nz

Australia

PO Box 154, Clifton Hill, Vic 3068 Ph: 1800 ENGLEFIELD (1800 364 533) www.englefield.com

All measurements shown are in millimetres. Sizes are approximate.