



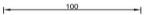
FWCU2037BN

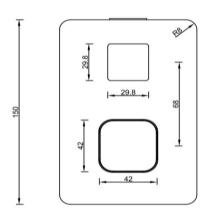
Cube Shower Divert Mixer Brushed Nickel

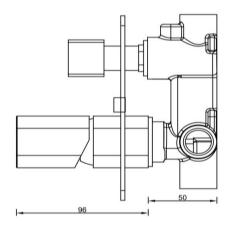
Shower Divert Mixer finished in brushed nickel Recommended working pressure

200 - 500kPa (balanced)









CARE AND USE

Tapware

All finishes are smooth, abrasion resistant, corrosion resistant, fade-proof and easy to clean. All finishes are super hard wearing surfaces that won't chip, peel or tarnish with normal use. All surfaces should be regularly wiped clean with non scouring, neutral wash solutions.

LIMITED PRODUCT WARRANTIES

To be read in conjunction with and subject to all terms and conditions contained in the Waterware 'Producer Statement' available on-line (http://www.waterware.co.nz/media-downloads) From date of purchase, Waterware Services warrants products from the following categories to be free from manufacturing defect subject to exclusions (if applicable):

Category	Domestic Installations	Commercial Installations	Exclusions	Wels
Tapware 10 year	5 years parts and labour,	1 year parts and labour	Handshowers and Hoses	Not rated
conditional warranty	6-10 years parts only			

