Mirror Unit

DESCRIPTION

Mirror Unit 600 – 2 Doors, 2 Glass Shelves, White / Melamine



PRODUCT CODE M601 / M601M



FEATURES

- Dimensions W 587 x H 750 x D 120mm
- Available in White or Melamine* finishes.
- White Paint The paint used on our products is polyurethane or UV based. It is five times harder and more durable than lacquer finishes.
- Melamine Stunning timber effect finishes. Our wood grain melamine is a low-pressure laminate, made to be durable and low-maintenance.
- Reversible doors.
- NZ-made cabinetry.
- Lighting options are also available with an additional cost.

PAINT / MELAMINE FINISHES*



NOTES

Please see reverse for technical drawings. *Non-stock item.

MICHEL CÉSAR VCBC BURLINGTON LAUNDRY

/ WHERE BATHROOMS & LAUNDRIES COME TOGETHER BEAUTIFULLY /

info@smail.co.nz bathco.co.nz 4-8 Ace Place Kingsland Auckland 1021 New Zealand P +64 9 309 9109 F +64 9 309 9343 86 Wigram Road P.O. Box 8644 Christchurch 8025 New Zealand

P +64 3 343 0969 F +64 3 343 0967



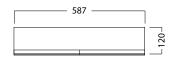
Mirror Unit

DESCRIPTION

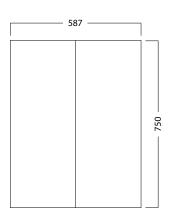
Mirror Unit 600 - 2 Doors, 2 Glass Shelves, White / Melamine

TECHNICAL DRAWINGS

Тор




Front

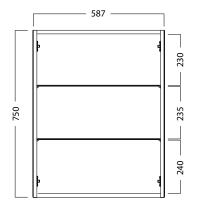


Side Section

Back



Front Section



NOTES

Drawing indicates the technical measurement only and is not a reflection of how the unit will look. Sizes are nominal only. All drawings in millimeters. Drawings not to scale.



PRODUCT CODE M601 / M601M