

INTRODUCTION

SFA, the makers of Saniflo, are introducing a range of Inground Pump Chambers into Australia called Sanifos.

Sanifos comprises a range of fully packaged Inground Pump Chambers, which carry the same quality and aftersales service standards Saniflo SFA is so well known for.

About Sanifos

Like Saniflo, Sanifos is a brand created and owned by the French SFA group. For over 60 years the SFA Group's goal has been to allow one to easily install toilets, showers, sinks, kitchens, baths and hand basins literally anywhere. From its early beginnings as the inventor of the domestic macerating system, the SFA Group is today amongst the main companies providing pump solutions worldwide.

PRODUCT	PUMP OPTIONS	SELECTION	GREY WATER	BLACK WATER	STORM WATER	H MAX (M)	Q MAX L/MIN
SANIFOS 280	Sanipump Cutter		✓	✓		11	216 L/min
SANIFOS 610	Sanipump Cutter		\checkmark	✓		11	216 L/min
	Sanipump SLD 700		\checkmark		\checkmark	11	583 L/min
SANIFOS 1000 2000 3000	Sanipump Cutter		✓	✓	•	11	216 L/min
	Sanipump SLD 700					11	583 L/min
	Sanipump ZFS 71					20	266 L/min
SANIFOS 1300	Sanipump Cutter		✓	~		11	216 L/min



Sanifos[®]280

The Sanifos[®] 280 is a packaged pumping station designed for smaller single dwelling use such as granny flats and is an efficient solution where gravity reliant sewerage systems are not possible due to limited site access and site constraints such as property sloping away from the sewer infrastructure.



WHY CHOOSE THIS PRODUCT?

Ideal for small single dwelling residential or small commercial applications

Tough reliable cutter pump suitable for heavy usage

Compact space saving tank design

Engineered to Australian Standards AS1546

Wired high level alarm

Choice of optional inlet connection points

Working temperature of 70°C max for short periods

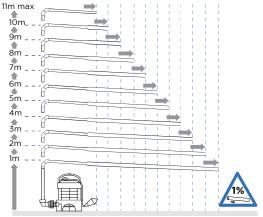
IP68 rated

Complete package ready to install. Includes internal pipework, non return and ball valve supplied

Energy saving and reduced motor wear thanks to large working volume

VERTICAL/HORIZONTAL PERFORMANCE

Increase size of horizontal run by one pipe size after 5m. All horizontal pipework requires a minimum of 1:100 fall.



10 20 30 4050 60 70 80 90100110 metres



Product Reference:

SINK

SA305



Robust blade suitable for heavy usage





Shaking up water

Made in France to the highest standards, needs to be installed by a licensed plumber









SANIFOS 280




WASHING DISH MACHINE WASHER



BATH

Product Reference: SA305



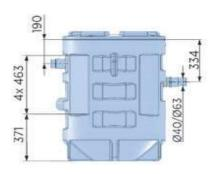


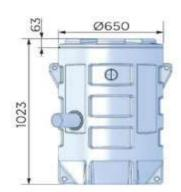
Optional tank extension ring

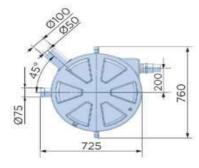


Shaking up water

Made in France to the highest standards, needs to be installed by a licensed plumber

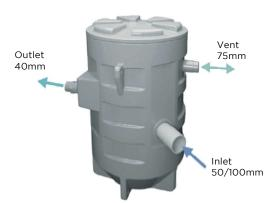




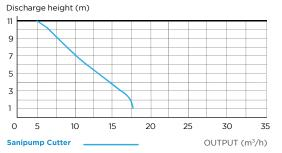


TECHNICAL CHARACTERISTICS

Discharge Pipework	40 mm
Motor Power Sanipump Cutter	1500 Watts
Maximum Current Draw	6 A
Voltages	220-240 V/50 Hz
Tank Volume	280 L
Working Waste Water Temp	35°C/Max 70°C (intermittent)
Overall Measurements	1023 x 760 mm
Inlet Pipework	40/50/100 mm
IP Rating	IP68
Max Discharge Sanipump Cutter	216 L/min
Weight	38 kg



FLOW RATE PERFORMANCE CHART





Sanifos[®]610

and a second second

Saniflo **©SFA**

The Sanifos® 610 is packaged pumping station for single dwelling use is an efficient solution where gravity reliant sewerage and storm water systems are not possible due to limited site access and site constraints such as property sloping away from the sewer or storm water infrastructure.



SA303



SA302

WHY CHOOSE THIS PRODUCT?

Ideal for single dwelling residential or small commercial applications

The choice of tough reliable macerator or dedicated storm water pumps

Compact space saving tank design

Engineered to Australian Standards AS1546

Wired high level alarm

Choice of optional inlet connection points

Working temperature of 70°C max for short periods

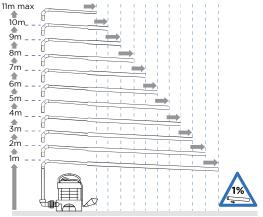
IP68 rated

Complete package ready to install. Includes internal pipework, non return and ball valve supplied.

Energy saving and reduced motor wear thanks to large working volume.

VERTICAL/HORIZONTAL PERFORMANCE

Increase size of horizontal run by one pipe size after 5m. All horizontal pipework requires a minimum of 1:100 fall.



10 20 30 4050 60 70 80 90100110 metres







WASHING DISH MACHINE WASHER

SINK



STORM WATER

Product Reference: Sanipump Cutter - SA303 Sanipump SLD 700 - SA302



Robust blade suitable for heavy usage



Sanipump **SLD 700 SA**




High performance twin channel impeller



Shaking up water

Made in France to the highest standards, needs to be installed by a licensed plumber



610

SANIFOS










WASHING DISH MACHINE WASHER



STORM WATER

Product Reference: Sanipump Cutter - SA303 Sanipump SLD 700 - SA302



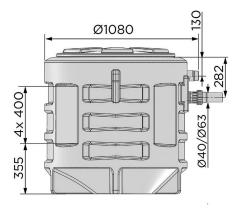


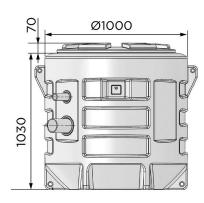
Optional tank extension ring

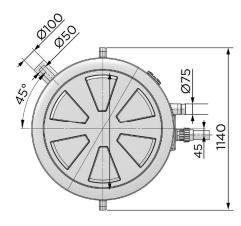


Shaking up water

Made in France to the highest standards, needs to be installed by a licensed plumber






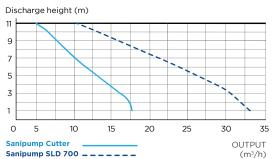


TECHNICAL CHARACTERISTICS

Discharge Pipework	40 mm		
Motor Power Sanipump Cutter	1500 Watts		
Motor Power Sanipump SLD 700	1100 Watts		
Voltages	220-240 V/50 Hz		
Tank Volume	610 L		
Working Waste Water Temp	35°C/Max 70°C (intermittent)		
Overall Measurements	1140 x 1000 mm		
Inlet Pipework	40/50/100 mm		
IP Rating	IP68		
Max Discharge Sanipump Cutter	216 L/min		
Impeller Sanipump SLD 700 SA	583 L/min		



FLOW RATE PERFORMANCE CHART



Saniflo **©SFA**

APPLICATIONS







WASHING DISH MACHINE WASHER



STORM WATER

Sanifos®1000

The Sanifos® 1000 packaged pumping station is designed for large-medium residential or commercial use and is an efficient solution where gravity reliant sewerage or stormwater systems are not possible due to limited site access and site constraints such as property sloping away from the sewer and stormwater infrastructure.



WHY CHOOSE THIS PRODUCT?

Ideal for larger single dwelling residential or commercial applications

Choice of 3 high performance pumps to suit your project

Compact space saving tank design

Engineered to Australian Standards AS1546

Pump controller or high level alarm options

Choice of optional inlet connection points

Working temperature of 70°C max for short periods

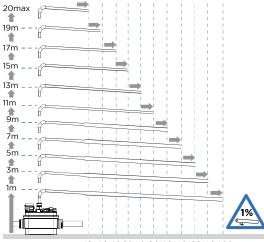
IP68 rated

Complete package ready to install. Includes dual pumps internal pipework, non return and ball valve supplied

Energy saving and reduced motor wear thanks to large working volume

VERTICAL/HORIZONTAL PERFORMANCE

Increase size of horizontal run by one pipe size after 5m. All horizontal pipework requires a minimum of 1:100 fall.



10 20 40 60 80100120140160180 200 metres





Robust blade suitable for standard usage





Heavy duty adjustable cutter for intense usage



High performance twin channel impeller

SFA

Shaking up water

Made in France to the highest standards, needs to be installed by a licensed plumber





HAND BASIN



WASHING DISH MACHINE WASHER

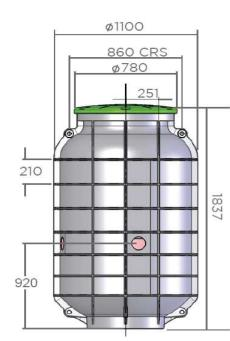


STORM WATER

Product Reference: SA301

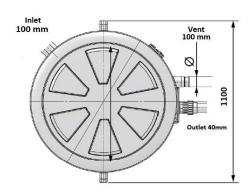


Full function pump controller with manual overide, high level audible alarm and strobe

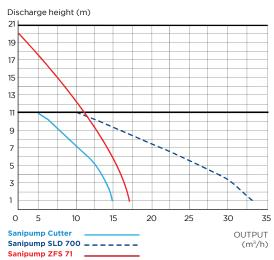


TECHNICAL CHARACTERISTICS

Discharge Pipework	40 mm		
Motor Power Sanipump Cutter	1500 Watts		
Motor Power Sanipump SLD 700	1100 Watts		
Motor Power Sanipump ZFS 71	2200 Watts		
Voltages	220-240 V/50 Hz		
Tank Volume	1000 L		
Working Waste Water Temp	35°C/Max 70°C (intermittent)		
Overall Measurements	1837 x 1100 mm		
Inlet Pipework	40/50/100 mm		
IP Rating	IP68		
Max Discharge Sanipump Cutter	216 L/min		
Max Discharge Sanipump SLD 700 SA	583 L/min		
Max Discharge Sanipump ZFS 71	266 L/min		



FLOW RATE PERFORMANCE CHART





Shaking up water

Made in France to the highest standards, needs to be installed by a licensed plumber

Saniflo **©SFA**

APPLICATIONS







WASHING DISH MACHINE WASHER



Sanifos®1300

The Sanifos® 1300 packaged pumping station is designed for large-medium residential or commercial use and is an efficient solution where gravity reliant sewerage systems are not possible due to limited site access and site constraints such as property sloping away from the sewer or infrastructure.



WHY CHOOSE THIS PRODUCT?

Ideal for larger single dwelling residential or commercial applications

Tough robust cutter blade assembly

Compact space saving tank design

Engineered to Australian Standards AS1546

Intelligent controller with high level alarm

Choice of optional inlet connection points

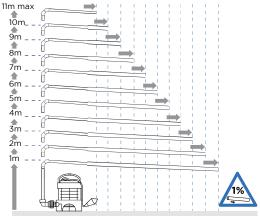
Working temperature of 70°C max for short periods IP68 rated

Complete package ready to install. Includes dual pumps internal pipework, non return and ball valve supplied

Energy saving and reduced motor wear thanks to large working volume and shared duty cycle

VERTICAL/HORIZONTAL PERFORMANCE

Increase size of horizontal run by one pipe size after 5m. All horizontal pipework requires a minimum of 1:100 fall.



10 20 30 4050 60 70 80 90100110 metres





Sanipump GR



Robust blade suitable for heavy usage



Shaking up water

Made in France to the highest standards, needs to be installed by a licensed plumber







BATH

WASHING DISH MACHINE WASHER



KITCHEN SINK

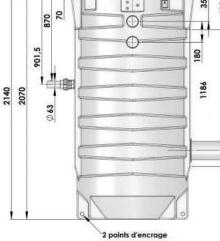
Product Reference: SA304



Smart control box



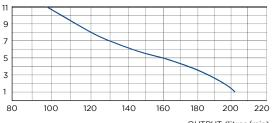
Alarm box (HF)



Ø**830**

4x ∲100 000 1120 1 18 09100 500 1000

FLOW RATE PERFORMANCE CHART Discharge height (m)



OUTPUT (litres/min)



Shaking up water

Made in France to the highest standards, needs to be installed by a licensed plumber

TECHNICAL CHARACTERISTICS Discharge Pipework 65/100 mm Vent Motor Power Sanipump Cutter Connection

000

a

Multiple

Inlets 50/100 mm

De

40 mm

Outlet

Motor Power Sanipump Cutter	2 X 1500 Watts		
Weight	116 kg		
Voltages	220-240 V/50 Hz		
Tank Volume	1300 L		
Working Waste Water Temp	35°C/Max 70°C (intermittent)		
Overall Measurements	2140 x 1120 mm		
Inlet Pipework	50/100 mm		
IP Rating	IP68		
Max Discharge Sanipump Cutter	216 L/min		
Maximum Recommended Head	11 metres		

40 mm

* * 355 • 128

Saniflo **SFA** Shaking up water

SANIFLO'S DESIGN SERVICE

We know our products well and we also have extensive experience in where they are used.

Contact us on **technical@saniflo.com.au** and we will help with your projects and plans.

FOR PROJECT PUMP SELECTION ADVICE



SANIFLO AUSTRALASIA

Tel: 1300 554 779 General enquiries: info@saniflo.com.au Technical & project support: technical@saniflo.com.au WWW.SANIFLO.COM.AU