SPECIFICATION SHEET

Vega 1200mm 2 Drawer Double Basin Wall Vanity



Cabinet Options

Gloss White Charred Elm Nordic Ash Roasted Walnut 97320 97320CE 97320NA 97320RN Sweet Maple Californian Oak Winter Birch 97320SM 97320CA 97320WB

Features


- Wall Hung
- Full Extension Soft Close Drawers
- Negative detail finger pull with extrusion
- Cabinet: White - 2-Pack Urethane on MRF Colour - Laminate Finish
- Slab Top Options: 20mm Quartz Top 35mm StoneCast Top
- Dimensions: H420/435 x W1200 x D465

StoneCast & Quartz Slab Top Options

BP

60

24





Gloss White 35mm StoneCast ST

Black Pearl 20mm Quartz Top

Himalaya 20mm Quartz Top HY

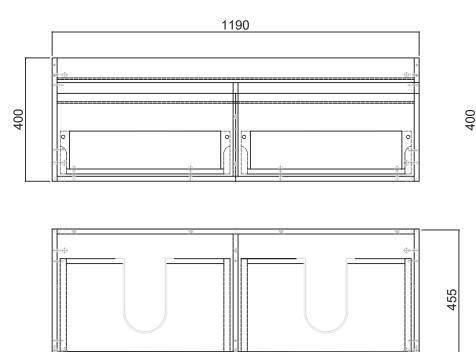
80

282

35

Note: To order a Slab Top, add the slab top code to the cabinet code.

Technical Details





Head Office: 281 Heads Road, Wanganui Auckland Office: 525 Great South Road, Penrose, Auckland 06 349 0194 | 0800 728 662 www.newtech.co.nz

Note: All measurements shown are in millimetres. Sizes are nominal.

455

360

437

SPECIFICATION SHEET

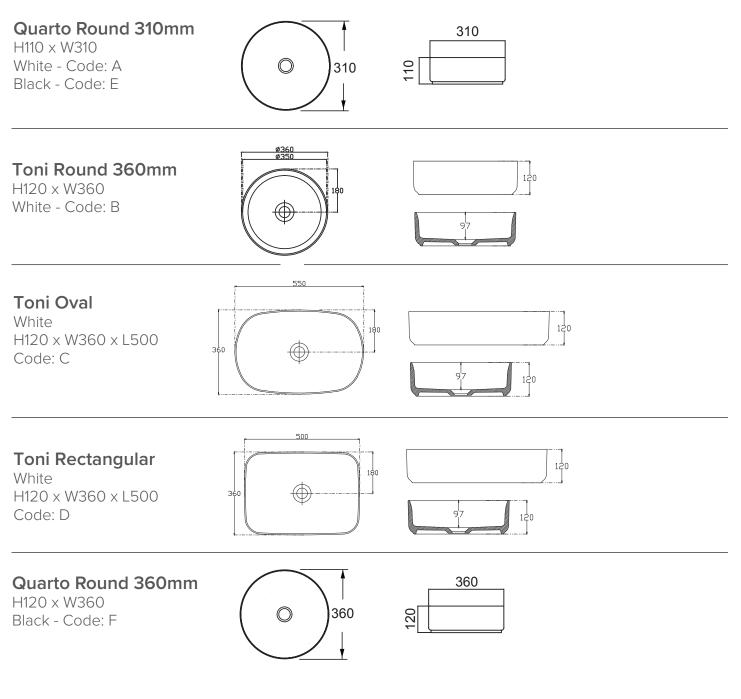
Slab Top & Vessel Basin Options

Slab Top

StoneCast 35mm - Code: ST Quartz 20mm - Code: BP (Black Pearl) or HY (Himalaya)

Available in sizes: 750, 900, 1200

Vessel Basin Options





Head Office: 281 Heads Road, Wanganui Auckland Office: 525 Great South Road, enrose, Auckland 06 349 0194 | 0800 728 662 www.newtech.co.nz