### **Product**

- Grande Wall Faced toilet with Wrap over seat
- Grande Wall Faced toilet with Slim seat
- Grande Wall Faced toilet with Elite seat



# **Included Components**

- Grande quiet close<sup>™</sup>, VQR
   (Vertical Quick Release) toilet seat
- Floor fixing bolts and anchors





WELS RATING (4 Star 3.5L av. flush)

### Elite Seat option:

- 1 Pack of mixed scents: Fresh Laundry, Avocado SPA and Garden Waterfall.
- Night light and fragrance unit, powered with 2 x AAA Batteries. The batteries are not supplied.

## **Features**

- Optional mechanical or pneumatic in wall tank
- Rimless pan design
- Vitreous china
- Optional Slim or Elite seat.

**Note:** In-wall cistern is not included. It must be purchased from following compatible in-wall tanks.

### Compatible In-Wall-Tanks:

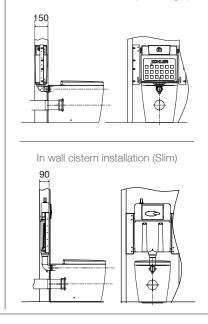
**Technical Details** 

- Pneumatic Hydro-Tower 200 In-wall tank without frame (Low height)
- Pneumatic Hydro-Tower 300 In-wall tank without frame (Slim)
- Mechanical In-wall tank without frame (Slim)

### Kohler Code

78074A-PNE-NA 78077A-PNE-NA 10611A-CP

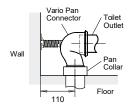
# Unit: mm. 430 339 068 580 580



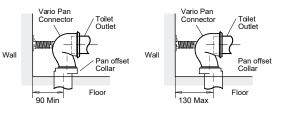
In wall cistern installation (Low height)

Vario pan connector S-trap installation

Option 1 (with Vario 12504A-NA pan connector): 110mm



Option 2 (with Vario 12504A-NA pan connector + 20mm offset pan collar 100794): 90 ~ 130mm



### **Installation Notes:**

- Water supply pressure range:140 kPa 500 kPa.
- All three options of in wall cisterns are designed to be fixed to 600mm centre studs using wood screws (not supplied). Please refer to specification sheet and installation instruction for more information.

