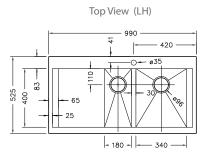
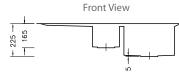
## Cabriole Elite Kitchen Sink - 1 1/4 Bowl

Crisp, geometric design with '90° square corner' bowls, all produced from high quality, brushed stainless. Bowls are 1mm and draining boards 1.2mm thickness.

	Features	<ul> <li>1 1/4 Bowl.</li> <li>Single pre-drilled tap hole.</li> <li>Available with left or right hand draining board.</li> <li>Self-rimming installation.</li> <li>Overflow.</li> <li>Noise dampening liner.</li> </ul>
	Colour/Finish	Brushed stainless steel.
LH draining board	Material	1mm thick grade 304 stainless steel construction. with 1.2mm thick drain board.
	Included Components	<ul><li>Stainless steel sink.</li><li>2 wastes.</li><li>Fixing kit.</li></ul>

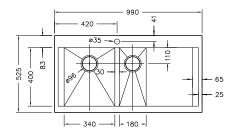
**Technical Details** 







Top View (RH)



Product	Product Code
Cabriole Elite kitchen sink - 1 1/4 Bowl LH	72745A-1S-NA
Cabriole Elite kitchen sink - 1 1/4 Bowl RH	72744A-1S-NA



New Zealand 133 Diana Drive, Glenfield, Auckland, New Zealand PO Box 100-146 NSMC, Auckland, 0745 Ph: 0800 100 382 Fax: 0800 66 44 88 www.englefield.co.nz All measurements shown are in millimetres. Sizes are approximate.

Trusted in New Zealand Since 1982