

Data Sheets

Heated Towel Rails

SINGLE BARS ROUND

tranquility



Single bar POLISHED PRB45/PRB60/PRB85



Single bar BRUSHED STAINLESS PRB45 BSS/PRB60 BSS/PRB85 BSS

Drawing

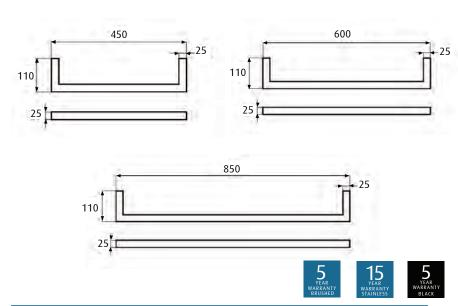


PRB45 Black/PRB60 Black/PRB85

Single bar BLACK

Black

PRB45 GM/PRB60 GM/PRB85 GM



- Notes: This rail should be installed in a landscape direction, one on top of the other to create an aesthetic floating ladder feature in the bathroom.
 - Spacing choice of 80mm to 160mm between rails.
 - Width centres : 425mm / 575mm / 825mm respectively
 - Single bar fixing kit Product Code: HFB100 (Includes a fixing bar, 100 watt transformer, fixing screws and instructions).

Heated Towel Rails

SINGLE BARS ROUND

Product Codes

Polished	PRB45
	PRB60

PRB60/PRB85

Black

PRB45 Black PRB60 Black PRB85 Black

Brushed Stainless PRB45 BSS PRB60 BSS PRB85 BSS

Brushed Gun-metal

PRB45 GM PRB60 GM PRB85 GM

Dimensions

450/600/850(w) x 110(d) mm

Features

Easy to install

Fixing kit required for installation includes fixing bar and transformer (to be purchased separately)


Right-hand side hardwired only

12V power design allows for installation almost anywhere in your bathroom

Additional information

9/14/18 watts, 12Volts, 50 Hz single phase

Ingress Protection Rating - IP45 Splashproof



Data Sheets

Heated Towel Rails

SINGLE BARS SQUARE

tranquility



Single bar POLISHED PSB45/PSB60/PSB85





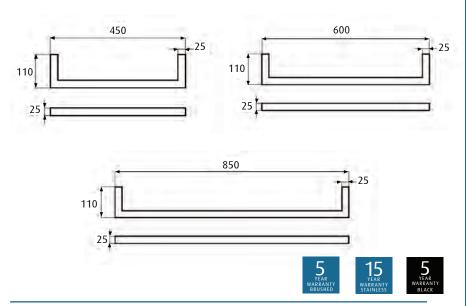
Single bar BLACK PSB45 Black/PSB60 Black/PSB85 Black



Single bar BRUSHED STAINLESS PSB45 BSS/PSB60 BSS/PSB85 BSS

Single bar BRUSHED GUN-METAL PSB45 GM/PSB60 GM/PSB85 GM

Drawing



- Notes: This rail should be installed in a landscape direction, one on top of the other to create an aesthetic floating ladder feature in the bathroom.
 - Spacing choice of 80mm to 160mm between rails.
 - Width centres : 425mm /575mm /825mm respectively.
 - Single bar fixing kit Product Code: HFB100 (Includes a fixing bar, 100 watt transformer, fixing screws and instructions).

Heated Towel Rails SINGLE BARS SQUARE

Product Codes

Polished	PSB45/
	PSB60/PSB85

Black PSB45 Black PSB60 Black PSB85 Black

Brushed Stainless PSB45 BSS PSB60 BSS PSB85 BSS

Brushed Gun-metal

PSB45 GM PSB60 GM PSB85 GM

Dimensions

450/600/850(w) x 110(d) mm

Features

Easy to install

Fixing kit required for installation includes fixing bar and transformer. Should be purchased separately.

Right-hand side hardwired only

12V power design allows for installation almost anywhere in your bathroom

Additional information

9/14/18 watts, 12Volts, 50 Hz single phase

Ingress Protection Rating - IP45 Splashproof